




At home, Kim fetches the paints. Carrots has a painting apron,



Kim paints the birdhouse blue like the sky . . .



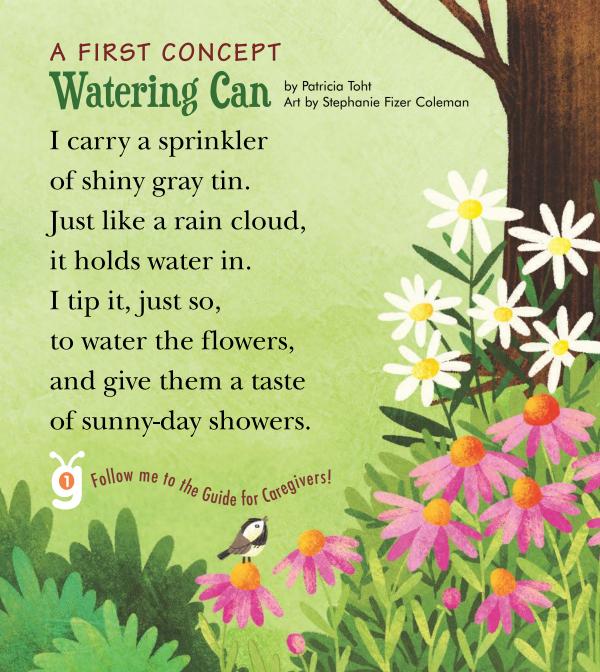




Mommy hangs the colorful birdhouse up in a tree.




Kim and Carrots see two birds arrive. Welcome home, birds!







Grasshopper Hops





Grasshopper hops.



Worm wiggles.

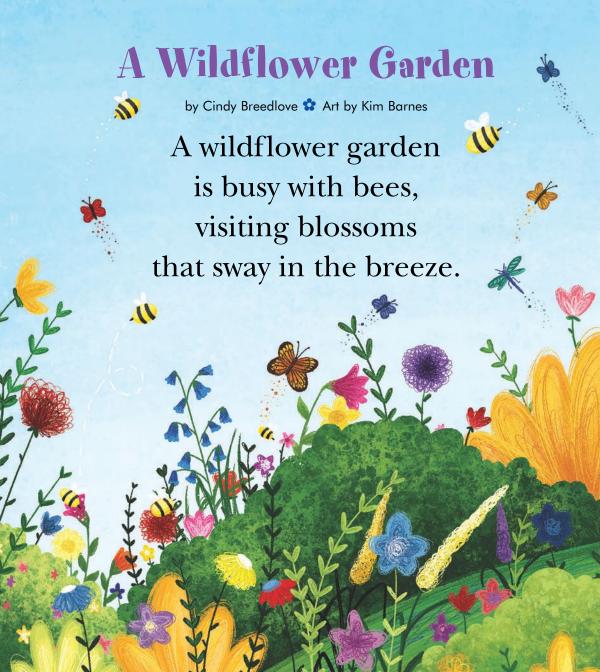


Spider spins.





Jonathan giggles!











Tom, the Piper's Son

A Mother Goose Rhyme 👸 Art by Jana Christy

Tom with his pipe made such a noise, That he pleased all the girls and boys. Children danced while he did play, "Over the hills and far away."





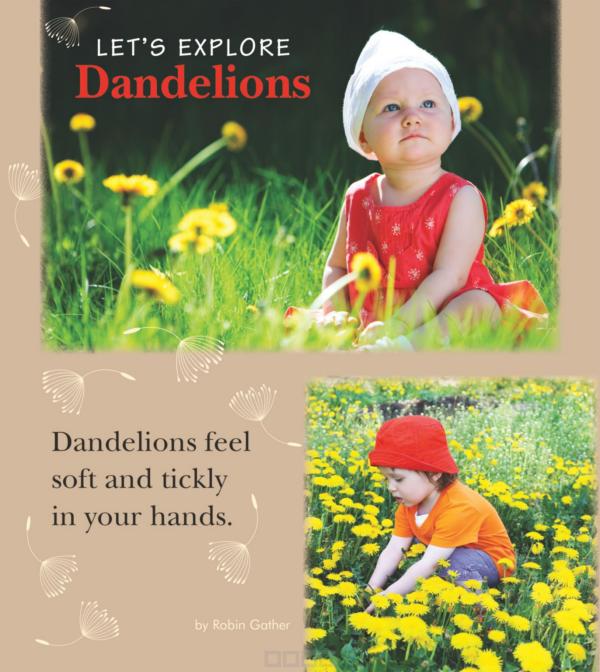


by Marilyn Kratz 🛠 Art by Tony Ross

When I hear music,
I smile and clap,
I bob up and down,
And my feet tap-tap.







You can wear them as a golden crown.


Blow on their puffy seeds and make a wish.





Chase the seeds!







BABYBUG is for babies who love to be read to—and for adults who love to read to them. Here are a few tips to help you get the most out of this "garden dance" issue of BABYBUG.

- 1. Watering Can: Water is an almost perfect warmweather toy. It's relaxing, ever-changing, clean, and inexpensive. One way to empty a wading pool is to let your child scoop the water out with a watering can and water the garden. (Be sure to stay close by when your child plays near a wading pool.) Even sprinkling designs on the sidewalk can be good fun. You can easily make a toy watering can by poking holes in a plastic bottle.
- **2. Grasshopper Hops:** Rolling, jumping, swaying, moving! That's how babies and toddlers learn. In fact, for very young children, movement is essential to creating an understanding of both self and world. When something active catches your child's eye, encourage her to imitate

- what she sees. Then describe her actions as she zooms like an airplane, waddles like a duck, or hops like a grasshopper. You'll be building vocabulary, fresh insights, and self-awareness.
- **3. Watch Me:** It's a breathtaking moment when a baby first balances ever-so-briefly on his own two feet. Although infant seats, swings, and baby carriers serve a purpose, all babies need plentiful opportunities for unconfined movement and floor play. Wiggling, scooting, and crawling build the coordination and muscle strength needed for physical stability and standing upright.

-Sally Nurss, M.Ed.

BABYBUG (ISSN 1077–1131) is published 9 times a year, monthly except for combined May/June, July/August, and November/December issues, by Cricket Media, 70 East Lake Street, Suite 800, Chicago, IL 60601. Additional Editorial Office located at 1751 Pinnacle Drive, Suite 600, McLean, VA 22102. Periodicals postage paid at McLean, VA, and at additional mailing offices. For address changes, back issues, subscriptions, customer service, or to renew, please visit shop.cricketmedia.com, email cricketmedia@cdsfulfillment.com, or call 1-800-821-0115. Please give both new address and old address as printed on last label. Allow six to eight weeks for change of address. POSTMASTER: Please send address changes to BABYBUG, P.O. Box 6395, Harlan, IA 51593-1895.

James M. O'Connor, Director of Editorial; Kathleen Andersen, Associate Editor; Maria Hlohowskyj, Assistant Editor; Julie Peterson, Copyeditor; Suzanne Beck, Senior Art Director; Shavan Spears, Designer; Kristen Scribner, Digital Art Director; Joy Taubl, Permissions Specialist. May/June 2018, Volume 24, Number 5, Copyright © 2018, Carus Publishing doa Cricket Media. All rights reserved, including right of reproduction in whole or in part, in any form. View submission guidelines and submit manuscripts online at cricketmag.submittable.com.

Grateful acknowledgment is given to the following publishers and copyright owners for permission to reprint selections from their publications. All possible care has been taken to trace ownership and secure permission for each selection. "Grasshopper Hops," art © 2011 by Kathy Couri, "I Like Music," text © 2000 by Marilyn Kratz, art © 2000 by Tony Ross; photo credits for "Let's Explore: Dandelions" are as follows: 20-21 (BKGD) Curly Pat/Shutterstock.com, 20 (T) BlueOrange Studio/Shutterstock.com, (B) Ivolodina/Shutterstock.com, 21 (T) fobrobs/Shutterstock.com, (LB) Darren Baker/Shutterstock.com, (RB) luckyraccoon/Shutterstock.com; photo credits accompanying "Guide for Caregivers" are as follows: (L) NARONGRIT LOKOOLPRAKIT/Shutterstock.com, (LC) Oksana Kuzmina/Shutterstock.com, (RC) Anna_G/Shutterstock.com, (R) Gelpi/Shutterstock.com.

Printed in the United States of America.











Look for these things in this BABYBUG.

Front cover art by Stephanie Fizer Coleman art © 2018 by Stephanie Fizer Coleman





















